
# Bypassing Interlibrary Loan via Twitter: An exploration of #icanhazPDF requests

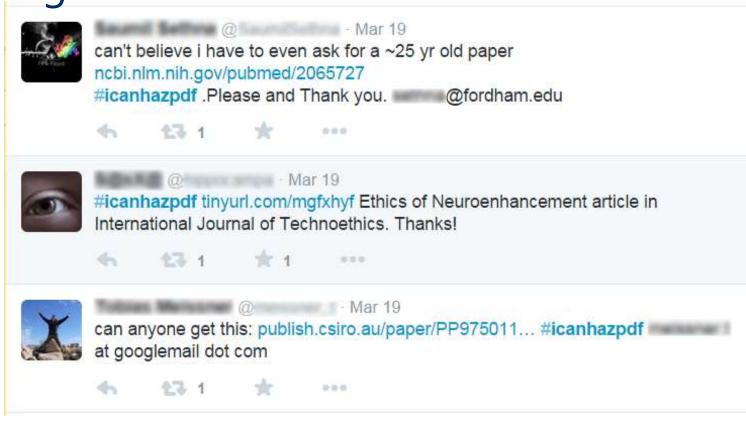
Carolyn Caffrey Gardner – USC Gabriel J. Gardner – CSULB





## What is #icanhazPDF?

A sampling:








### Methods

- Tweet Archivist, @tweetarchivist
- April August 2014
- Captured 1,238 tweets --- 824 were requests of some kind
- Tracked down the source and recorded the full citation information
- Used Web of Science to categorize items by research category



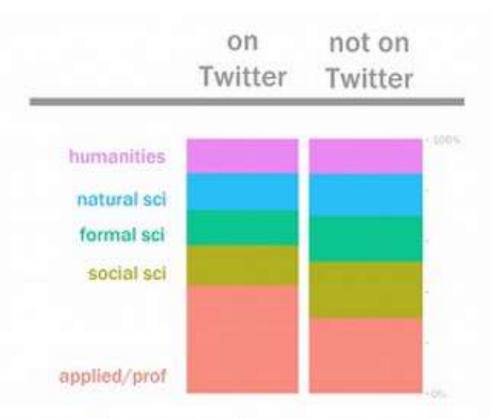






## Who's on Twitter?

- Priem, Costello, & Dzuba (2012) sampled 5 representative US and UK universities to estimate scholarly Twitter use
- "no one ... discipline is significantly over-represented on Twitter"



\*We use .01 significance level due to the high n and large number of tests. Credit: Priem, Costello, & Dzuba (2012)

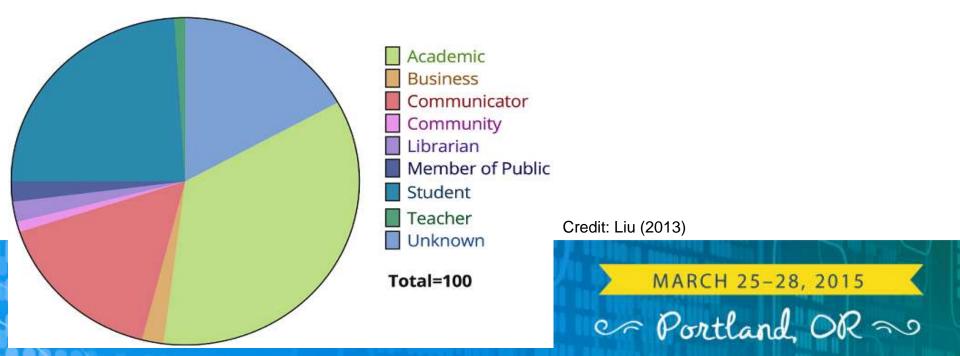





## Who's using #icanhazPDF?

- Liu (2013) randomly sampled 100 #icanhazPDF tweets and coded them based on profile bio data
- "These groups presumably have access to certain journals already, and previously might have employed more closed means of obtaining articles."

#icanhazpdf requests from May 2012 to April 2013 Occupation/role breakdown out of 100 users



Credit: Wikimedia Commons





MARCH 25-28, 2015

# **Top 10 Journals Requested**

Title	Frequency
Nature	16
Science	14
Proceedings of the Royal Society B: Biological Sciences	7
Current Biology	4
Energy Policy	4
Genome Medicine	4
JAMA	4
Nature Biotechnology	4
Nature Communications	4
Nature Protocols	4

90% of requests were journal articles

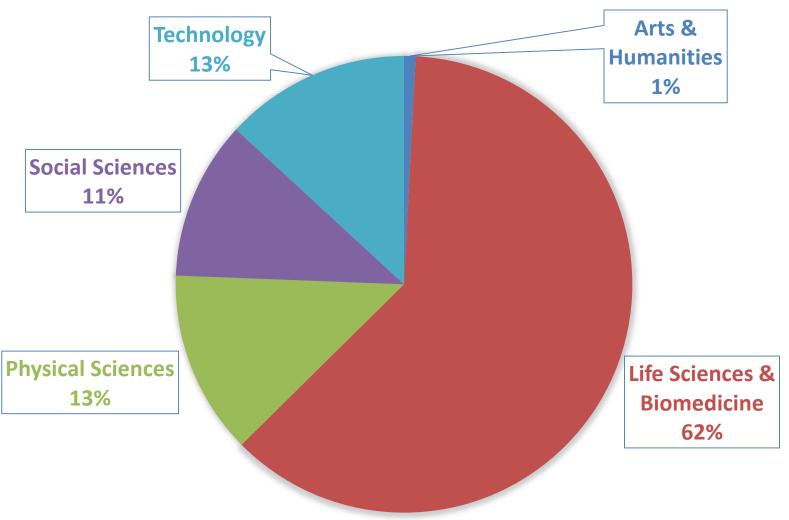
87% of those articles were indexed in Web of Science

Credit: the.Firebottle https://flic.kr/p/bRSyM






#### REQUESTS BY SUBJECT CATEGORY







# Repeat 'offenders'?

 "Most users (76%) only used #icanhazPDF once during the data collection dates. However, there were some repeat users. Not counting retweets, the most items requested by any one user was 12."

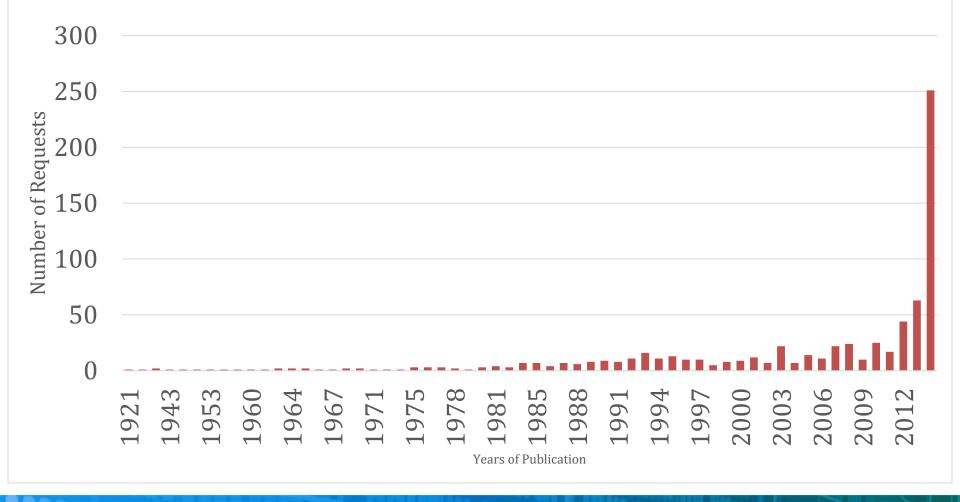
Credit: d\_pham https://flic.kr/p/dikcUf







# Request Frequencies by Publication Year

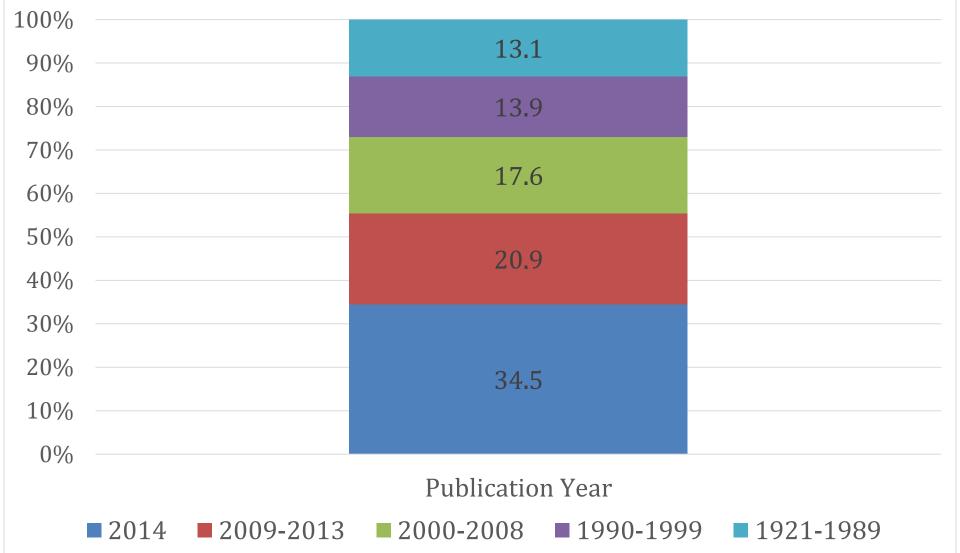




MARCH 25-28, 2015



### Publication Year by Percentage







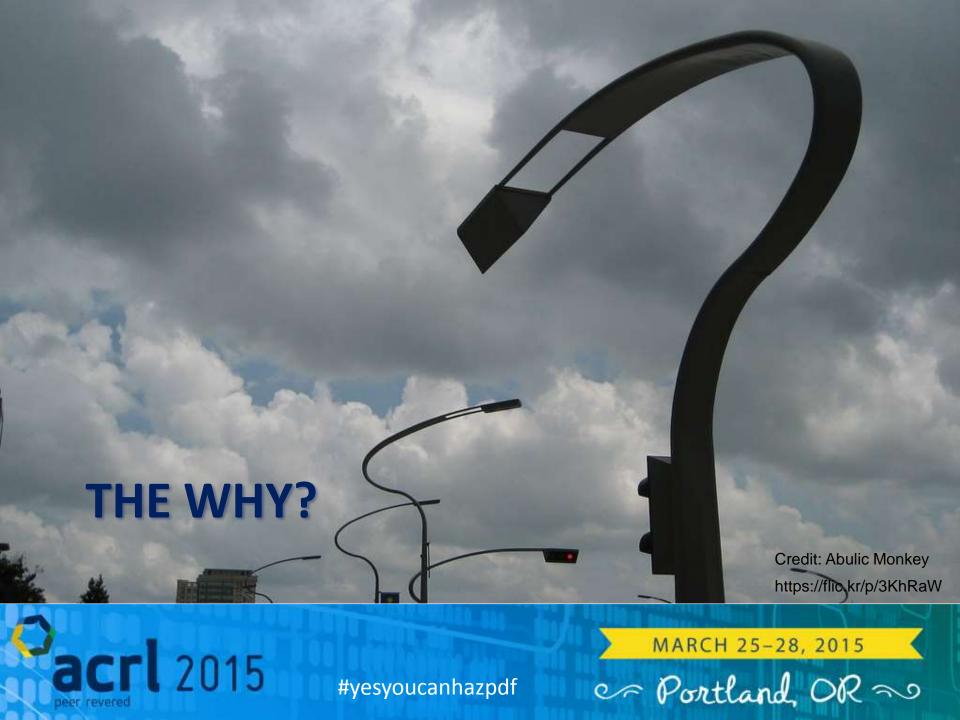




MARCH 25-28, 2015

### #icanhazPDF Requests by Country

United States	128
Great Britain	110
Germany	20
Canada	17
Australia	13
France	13
Netherlands	10
Brazil	9
Sweden	6
Chile	5



## Discussion





Still looking for a pdf of my own paper! Please help: ncbi.nlm.nih.gov/pubmed /24668476 #icanhazpdf

Oambridge, England







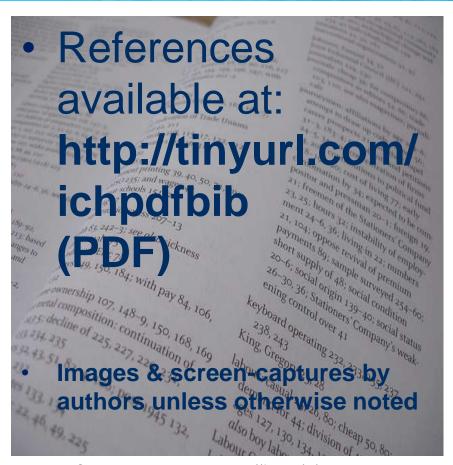
9:17 AM - 20 May 2014







### References & Contact Us:



Credit: Ben Weiner https://flic.kr/p/aJKUYT

### Carolyn C. Gardner

- ccgardne@usc.edu
- @cmcaffre

### Gabriel J. Gardner

- gabriel.gardner@csulb.edu
- @7\_10\_7